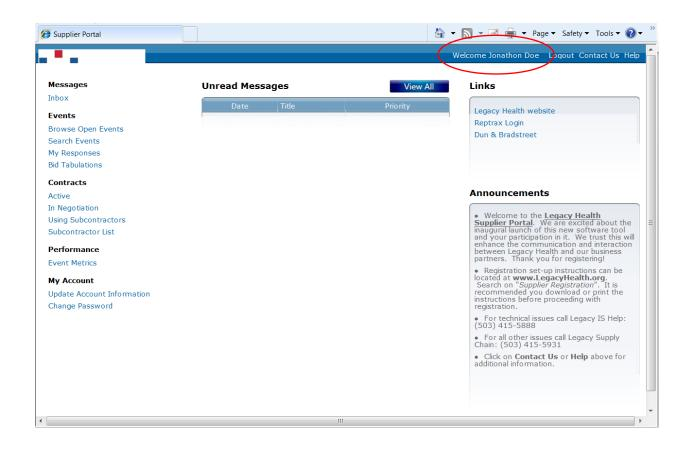


Legacy Health Supplier Portal Navigation instructions

Table of contents

1. Home page	2
2. Unread Messages	3
3. Bid events	5
4. Update Account Info	7
a. Change your password	8
b. View your company's info & Change your contact info	9
c. Commodity Codes	100
d. Proxy Notifications	15
5. Legacy Updates/ Urgent Action message	17
6. Frequently Asked Questions	19
Contact	20

1. Home page



Once you've logged in, you're at your Home page.

Near upper right, on the header bar, you should see "Welcome" plus Your Name.

From here, you can view unread messages and and Legacy bid events; update your company's basic information; add or update the commodity codes that you represent; and add or delete additional contacts for your company.

Once you navigate away from this page, you'll see a Home option on the header bar at upper left. Click that option at any time to return to this page from anywhere else in the portal.

2. Unread Messages

On the Home page, you can view e-notifications sent to your company by Legacy. These will appear under the Unread Messages section in the middle of the page at the top.

Messages Inbox (1)	Unread Mess	ages	View All	Links
Events	Date	Title	Priority	Legacy Health website
Browse Open Events	01/21/2014	Bulletin to Legacy Suppliers	🖬 High	Reptrax Login
Search Events		4		Dun & Bradstreet
My Responses		7		
Bid Tabulations				
Contracts		/		
Active				Announcements
In Negotiation				
Using Subcontractors				• Welcome to the Legacy Health
Subcontractor List				Supplier Portal . We are excited about inaugural launch of this new software to
				 Welcome to the Legacy Health Supplier Portal. We are excited about inaugural launch of this new software to and your participation in it. We trust th enhance the communication and intera-
Performance				enhance the communication and intera between Legacy Health and our busine

To view, click either the Title of the unread message, or your Inbox at upper left.

	Subbue	er Porta	I				
lome	Messages	Events Cont	racts Performan	ce My Acco	ount Contact Us	Help Us	ser Preferences
essag	jes						
Inbox	Trash						
nbox	<u> </u>						
Action	ns Mark As Rea	ad Mark As Ur	Mark As De	leted			Option
	Creation Date/		Priority‡	Status 🗢	Title	a	Attachment
v	01/21/2014 01	:01:06 PM	📕 High	Unread	Bulletin to Legacy	Suppliers	
Me	essage Details		K ∢	►ТЯ			Page size: 10 💌

To view the message details, click the Actions button for the selected message, or the Message Details link toward the bottom of the page.

The Message should then display.

	Suppli	ier Po	rtal					Welcome, 3	Ionathon Doe [Logout] *
🟠 Home	Messages	Events	Contracts	Performance	My Account	Contact Us	Help	User Preferences	
Back									
Messa	age Det	ails							View as pdf
Mark As	Read	'k As Delete	d						
	Mes		tin to Legacy SE READ THIS						
	Pri	iority: High		Statu	is: Unread				
Cro	eation Date/	Time: 01/2	/2014 01:01:	06 PM					
									-
•					Ш				•

3. Bid events

Bid events can be viewed from the Home Page.

Messages	Unread Messages	View All	Links
Inhox Events Browse Open Events Search Events My Responses Bid Tabulations	Date Title	Priority	Legacy Health website Reptrax Login Dun & Bradstreet
Contracts Active In Negotiation Using Subcontractors Subcontractor List			Announcements Welcome to the Legacy Health Supplier Portal. We are excited about the inaugural launch of this new software tool and your participation in it. We trust this w enhance the communication and interactio
Performance Event Metrics			partners. Thank you for registering!
My Account Update Account Information Change Password			 Registration set-up instructions can be located at www.legacyHealth.org Search on "Supplier Registration". It is recommended you download or print the instructions before proceeding with registration.
			For technical issues call Legacy IS Help: (503) 415-5888
			 For all other issues call Legacy Supply Chain: (503) 415-5931
			 Click on Contact Us or Help above for additional information.

To view Bid events, use the link options in the Events section along the left.

☆ Home M	essages Event	s Contracts	Performance	My Account	Contact Us	Help User Prefere	nces
Open Eve	nts						
- Search							
Keyword							
Event #	•	Name		Categor	/	Sub Category	Þ
Туре	Þ	Reference	Cor	nmodity Search	ו		
						Search	Reset Save Searc
							Opti
Event #+	Version Name	Category Sub C	Category Type	Reference	Open Date	Close Date‡	Sta
▶ 1	TEST1		RFP		01/20/2014 12:00:	00 AM 01/24/2014	12:00:00 AM Op
		н	$+ + + \rightarrow$	Ен			Page size: 20 👻

Once you've opened an Event, click the Tabs to view further details.

ት Home Me	essages Events Contr	racts Performance	My Account Co	ontact Us Help	User Prefere	nces
Event Sun	nmary					
Back						
Resp	oond Now No Bid Ask A	Question Print				
event # 1-0	Event Nam	ne TEST1				
Summary	Questions Lines	Q And A Forum				
Event	Summary					– Collapse All
Dates		2014 04:00:00 PM		Open: 01/10/2014		
Dates	Preview: 01/10/2		O And A	Close: 01/21/2014	12:00:00 AM	
Dates	Open: 01/20/2	2014 12:00:00 AM 2014 12:00:00 AM	Dispute	Close:		
Descr	Open: 01/20/2 Close: 01/24/2	2014 12:00:00 AM	Dispute	Close:		

For example, a question posed to bidders:

🥖 Event Sumr	nary				🖄 🕶 🔝 👻 🛙	🖃 🖶 🔻 Page 🕶	Safety 🕶 Tools 🕶 💽 🖝 ≫
	Supplier Po	ortal				Welcome, J	onathon Doe [Logout] ^ .
☆ Home	Messages Events	Contracts Per	formance My Accou	nt Contact Us	Help U	ser Preferences	
Event S	ummary						
Back							
F	espond Now No Bid	Ask A Question	Print				
Event # 1-		ent Name TEST1					
Summar	Questions	Lines Q And	A Forum				
Eve	nt Questions	5				- (Collapse All
◎ * (Questions That Red		e rent brands of elevato		ta anniaco		
		How many diffe	ent brands of elevato	s are you certified	to service?		
•			Ш				

Or, the actual item(s) being bid:

			ce My Account			ences
Event Sum	imary					
Back						
Resp	ond Now No Bid	sk A Question Print				
Event # 1-0	Event	Name TESTI				
Summary	Questions	nes 🔶 Q And A Foru	m			
Event Lin	es					Show Sea
						Options.
#	ame Commodity Code	Commodity Description	Quantity UOM -	Dutput Request Type Delivery	ed Attachmen Date	ts Questions Bid
	tis 72-10-15-06 evators	Elevator maintenance services	e 3.0000 EA (Contract		

4. Update Account Info

In the My Account Section, you can

- reset your password
- update your contact information
- view your company's tax ID & Remit To address for accuracy
- add or edit commodity codes add or edit proxy notifications

From the Home page, the My Account section is at bottom left. To Change Password, click that link. For all other changes, click the Update Account Information link.

🗿 Supplier Portal		<u>ن</u> ا	🔻 🔝 👻 🖃 🕶 Page 🕶 Safety 🕶 Tools 👻 🕢 💌
•••			Welcome Test Supplier Logout Contact Us Help
Messages	Unread Messages	View All	Links
Inbox Events	Date Title	Priority	Legacy Health website Reptrax Login
Browse Open Events Search Events My Responses			Dun & Bradstreet
Bid Tabulations Contracts Active			Announcements
In Negotiation Using Subcontractors Subcontractor List Performance			Welcome to the Legacy Health Supplier Portal. We are excited about the inaugural launch of this new software tool and your participation in it. We trust this will enhance the communication and interaction between Legacy Health and our business partners. Thank you for registering!
Event Metrics My Account Update Account Information Change Password			 Registration set-up instructions can be located at www.LegacyHealth.org. Search on "Supplier Registration". It is recommended you download or print the instructions before proceeding with registration.
			 For technical issues call Legacy IS Help: (503) 415-5888 For all other issues call Legacy Supply Chain: (503) 415-5931
			 Click on Contact Us or Help above for additional information.
		III	•

a. Change your password

Clicking on the Change Password link brings up the opportunity to enter a new password.

Change My Password - Enter New Pas			🏠 👻	•	-	Page ▼	Safety 🔻	Tools 🕶	•	>>
LEGACY Supplier	Portal									
Change My Password	I - Enter New Passwo	ord								
	Please verify your current pas	ssword:								
Current Password	Enter new password and confi	îrm:								
New Password										
Confirm New Password										
					/	Co	ntinue	Cance		

Once you've completed the fields (all required), click Continue.

b. View your company's info & edit your own contact info

R	egistration status: Complete	
С и	ongratulations! Your account has been set up and you will now receive email notifications of events related to the commodity codes for hich you registered. You can respond to those events through this account.	
G	Supplier Information	
	General Information	
	Tax ID Type: Federal Tax Id Tax ID: 39-3939393	
	Address Information	
	Address: 1919 Lovejoy St.	
	City: Portland	
	State: Oregon Zip Code: 97006	
	Country: United States of America	
0	My Contact Information	
	General Information	
	Title: REGIONAL SALES REPRESENTATIVE	
	Name: BETTY BRANT	
	Phone: 503-415-5895	
	Email Address: noemail@lhs.org Receive Email Notification: Yes	
	Address Information	
_	III	

Scroll up or down to view the various sections.

At the top, in the **Supplier Information** section, is the Tax ID & Remit-To information that Legacy has on file for your company. If anything has changed, please let your buyer know.

To edit your contact information, click the **Edit** button below the **My Contact Information** section.

Scroll down to view the **Commodity Codes** and/or **Proxy Notifications** sections. Click the **Edit** button to edit those sections.

More detailed instructions for Commodity Codes begin on the next page.

c. Commodity Codes

i. Add commodity code

Questions				
-		A	Answer Attachment	
Question Please attach a current V	VQ	Answer Yes	Oticon Medical W-9.pdf	
Diversity Codes				
Diversity Codes				
Diversity Code MNNAM	Description	RICAN OWNED		
				Delete
O My Commodity Codes Edit	>			
	;			
My Proxy Notifications Edit				

Scroll to the Commodity Codes section in your Account Information.

(If you entered any Commodity Codes upon original registration through the Supplier Portal, you'll see those listed already.)

Click the Edit button.

- Legacy commodity codes are up to four categories long. Each category has a more precise level of detail. For example:
- 42-24 Orthopedic and prosthetic and sports medicine products
- 42-24-21 Orthopedic traction supplies and accessories
- 42-24-21-03 Head or neck traction supplies

Please choose codes of at least *three* levels, to ensure enough detail to identify the specific realm of your products or services.

LEGACY Supplier	Portal			Welcome, Jonathon D	oe [Logout]
☆ Home Messages Even	nts Contracts Performance	My Account Conta	ct Us Help User P	references	
Edit Commodity Cod	es				
Back Commodity Codes					
Selected Commodity	Codes				
Commodity Code			Description		Y
	,	No data available			
	K [≼] →	· IN			

Click the Add button, to open the list of available commodity codes.

Can search by description. Type key word(s) & click the Search button:

🕖 Edit Commo	odity Codes					🏠 🕶 🔊	• 🖃 💼	▼ Page ▼ Safety	🕶 Tools 🕶 🕜) ▼
LEGACY HEALTH	Suppli	ier Porta	al				We	elcome, Jonatho	n Doe [Logou	.t] ^ Clip
🟠 Home	Messages	Events Co	ntracts Perform	ance	My Account Contact U	ls Help	User Pref	erences		
Edit Co	Available	Commodity	Codos						×	
Back	Search —	commonly	codes							
Commo		ity Search pape	er products		\sim					
						Search	Reset	Save Search		
Selec								Options		
Add	Attach To C	Contact Cance			Description			Options		
		14	e.		Paper Materials and Produc	ts			Y	
		14-11			Paper products					
		14-11-17			Personal paper products					
			н г	•	▶ Н		Pa	ge size: 10 🔻		
			N I ∢		N N					
•										

A list of codes should appear shortly. You may need to page through them, or narrow your search.

ଲ Home ∣ Messag	es Events Contracts	Performance My Account	Contact Us Help Use	<u> </u>	
Edit Co	ble Commodity Code			×	
Back Sear	-	5			
	nmodity Search paper product	S			
			Search Res	et Save Search	
Selec					
Add	To Contact Cancel			Options	
	Commodity Code	Description Paper Materials a	nd Droducto		Y
	14-11	Paper products			
	14-11-17	Personal paper pr	oducts		
		н I 🕂 I 🕨 I н		Page size: 10 ▼	

Once you've found the best code for the commodity you represent, select it by clicking the box to the left of the code.

Once you select a code, the Attach To Contact button becomes available.

Click the Attach To Contact button to add the selected code to your account information.

	🕖 Edit Commodity Codes		🏠 🕶 🔊	🔹 📑 🖛 💌 Page 🕶 Safety 💌 Tools 💌 🔞 💌
\sim	LEGACY Supplier Portal			Welcome, Jonathon Doe [Logout] ^ -
	A Home Messages Events Contracts	Performance My Account	Contact Us Help	User Preferences
	Edit Commodity Codes			Attach To Contact Completed
	Back Commodity Codes			
	Selected Commodity Codes			
	Actions Delete Add			Options
	Commodity Code •		Description	Y
	14-11		Paper products	
	н	← → H		Page size: 10 ▼

After clicking the Attach to Contact button, the code you selected should now appear as part of your account record under Selected Commodity Codes in the Commodity Codes section.

The message "Attach to Contact Completed" should appear in upper right.

Repeat if there are additional commodities you represent.

Once complete, you may click the Back button to return to your account information; or the Home button at top left on the header bar to return to the Home page.

**Note, you are attaching commodity codes to *your personal contact account*. Any additional/future contacts for your company who log in with their own user name must do the same, and will only have access to their own.

ii. Delete commodity code

https://hstsupqa.lhs.org/procqa/Sourc		- 🔊 - 🖃	🖶 🔻 Page 🔻	Safety 🔻	Tools 🔻	•
Zip Code: 97						
Country: Ur	ited States of America					
My Commodity Codes Edit						
Commodity Codes						
Commodity Code	Commodity Description					
14	Paper Materials and Products		Dele	ete		
My Proxy Notifications Edit						
1	111					

To delete a commodity code, simply click the Delete button to the right of the code you wish to delete.

d. Proxy Notifications

You may assign a proxy to receive any Legacy e-mail notifications that you would (bid Event notices, etc.), which alert you to check your Supplier Portal.

However, this person is not a bonafide contact and will not have their own login.

https://hstsupqa.lhs.org/procqa/Sourc	🟠 🔻 🔝 👻 🖃	🖷 🔻 Page 👻 Safety 👻 Tools 👻 📀 👻
S My Commodity Codes		
Edit		
Commodity Codes		
Commodity Code	Commodity Description	
14	Paper Materials and Products	Delete
My Proxy Notifications		
		=
Edit		
Additional Contacto	III	4

Scroll to the My Proxy Notifications section in your Account Information.

Click the Edit button (see above). Then click the Add button (see below).

Proxy Notifications	🔐 -	🕶 🔝 👻 🖃 🖶 👻 Page 🕶 Sa	fety 🔻 Tools 👻 🕐 🎽
LEGACY Supplier Portal		Welcome, JUE	DITH DOE [Logout] 🔺
♠ Home Messages Events Performar	nce My Account Con	tact Us Help User Prei	erences
Proxy Notifications			E
First Name Last Name	Email Address	Receive Notifications?	Y
	No data available		
4	Ш		* 4
Copyright (c) 2014 Infor. All Rights Reserved.	✓ Trusted sit	es Protected Mode: Off	🔩 🔻 🍕 125% 💌 🚊

🔗 Proxy Notification - Proxy Notification	s 🔄 👻 🖓 🕶 🔝 👻 🔤 👘 🔻 Page 🔻 Safety 🔻 Tools 👻 🕢
LEGACY Supplier	Portal
	Proxy Notifications ou wish to be notified of event updates. These proxies cannot take action on those parate user name and password.
Supplier Group	LHS LHS VENDOR GROUP
Supplier	
* First Name	
* Last Name	
* Email Address	
	Receive Email Notification
	* = Required
	Continue Cancel
•	
Copyright (c) 2014 Infor. All Rights Reserve	d. 🗸 Trusted sites Protected Mode: Off 🛛 🖓 💌 🍕 125% 💌 🚊

Complete the required fields and click the Continue button.

	🚖 Favorites 🛛 🙀 🔛 Home 🕖 HST Lawson DEV 🔛 Home - ERP Project	
	C Proxy Notifications	🟠 🕶 🔝 👻 🖃 🖶 👻 Page 🕶 Safety 🕶 Tools 🕶 🕢 🎽
	LEGACY Supplier Portal	Welcome, JUDITH DOE [Logout] ^
	☆ Home Messages Events Performance My Account	Contact Us Help User Preferences
	Proxy Notifications	Supplier Source Notify Group Created
\langle	Back Actions Delete Update List Add	Options
	First Name Last Name Email Address	Receive Notifications?
	GEOFFREY DOE gdoe@testsupplier.com	₽age size: 20 ▼
		4
	Copyright (c) 2014 Infor. All Rights Reserved.	rusted sites Protected Mode: Off 🛛 🖓 💌 🍕 125% 💌 🦽

In top right you'll see the message "Supplier Source Notify Group Created." This means that your proxy is added.

Click the Back button (*not the Add button*) to return to your Account Information, and you can view your proxy.

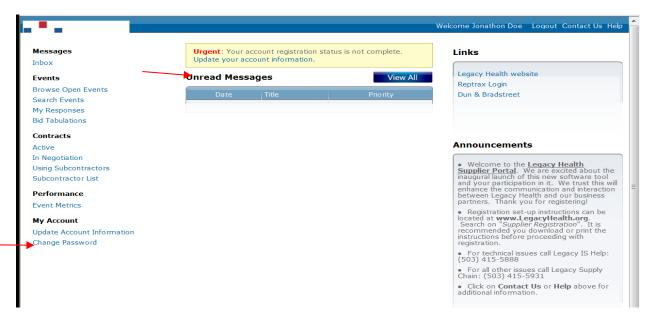
E	dit					
	Commodity Co	des				
	Commodity Code	Commodity De	scription			
	14	Paper Materials	s and Products		Delete	
0	My Provy Notificat	ions				
_	My Proxy Notificat	ions				
_	My Proxy Notificat	ions				
_	dit					
_	Proxy Notificat	tions				
_	Proxy Notificat Name		Receive N	otifications?		

From your Account Information page, you can delete a proxy at any time by clicking the Delete button beside their record.

5. Legacy Updates/ Urgent Action message

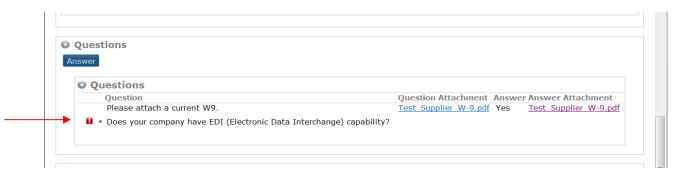
On occasion, Legacy Health may send information update requests to suppliers via the Supplier Portal.

These will generate an Urgent message at the top of the Home page the next time you log in.



To access the update request, click the blue "Update your account information" link within the Urgent message.

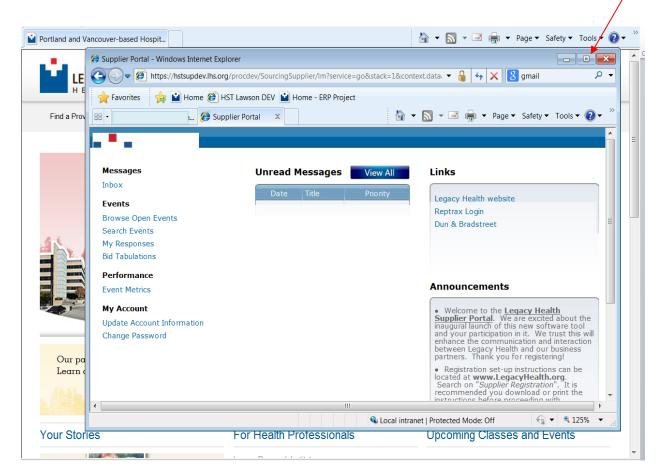
(Or, click "Update Account Information" at bottom left, under "My Account.")



The update item requiring attention will be highlighted with a red exclamation point.

6. Frequently Asked Questions

a. Where is my Logout option?



If no options are visible on the blue header at top, you probably need to simply maximize your screen.

Your options should then return.

Contact

If you have further questions or issues navigating the Supplier Portal, please contact the Legacy supply chain buyer you currently work with; or see the contact options under "Announcements."